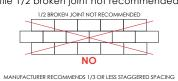
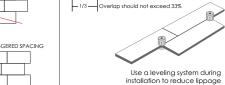
	Technical Specifications	Standard Requirements	Test Results
\bigcirc	Water Absorption UNI EN ISO 10545-03	<0.5%	< 0.07%
<u> </u>	Breaking Strength UNI EN ISO 10545-04	Minimum: 1300 N	> 1300 - 2416 N
	Modulus of Rupture UNI EN ISO 10545-04	Minimum: 35 N/mm ²	> 35 - 45.6 N/mm ²
	Shock Resistance UNI EN ISO 10545-05	Suggested Minimum: e > 0,55	Resistant
٢	Resistance to Deep Abrasion UNI EN ISO 10545-06	Maximum: 175 mm ³	N/A
<u>←</u>	Thermal Linear Expansion UNI EN ISO 10545-08	Minimum for Floor Applications: Class 3	< 7 x 10 ⁻⁶ °C ⁻¹
*	Thermal Shock Resistance UNI EN ISO 10545-09	Resistant	Resistant
000	Moisture Expansion UNI EN ISO 10545-10	As Reported	N/A
₩	Frost Resistance UNI EN ISO 10545-12	As Reported	Resistant
₹ N	Chemical Resistance UNI EN ISO 10545-13	Domestic Chemical Products: UB/GB Acids and Alkalis: As Reported	A LA - HA
*	Stain Resistance UNI EN ISO 10545-14	Minimum: Class 3	5
PEI	PEI Rating (Scratch Resistance) ASTM C 1027	As Reported	White, Grey, Beige: V Dark, Rust: III
r L	Dynamic Coefficient of Friction (DCOF) ANSI A137.1	For Level Interior Spaces Expected to be Walked Upon When wet: ≥ 0.42	≥ 0.42
	Shade Variation	As Reported	V3
÷	Thickness	As Reported	10 mm
	Number of Screens	As Reported	12" x 24" - 60 24" x 24" - 30 36" x 36" - 15 24" x 48" - 15

Grout joint required for rectified edge tile 1/2 broken joint not recommended



YES

WHITE



INSTALLATION TIPS

Recommended 3/16" Grout Joint



The data refers to first choice material in the natural version.



MUN RECTIFIED PORCELAIN







MUN

Mun is a graceful new collection, whose Large Terrazo look is subtle but pure. It is with excitement that we invite you to experience this collection's blend of the natural and the engineered.







3" x 24" Bullnose







12" x 24" 2" x 2" Mosaic (12" x 12" Sheet)



36" x 36"

3" x 24" Bullnose

24" x 24"






12" x 24" 2" x 2" Mosaic (12" x 12" Sheet)



36" x 36"









12" x 24" 2" x 2" Mosaic (12" x 12" Sheet)



36" x 36"

3" x 24" Bullnose











36" x 36"





24" x 24"



12" x 24" 2" x 2" Mosaic (12" x 12" Sheet)