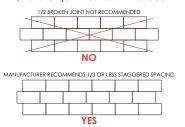
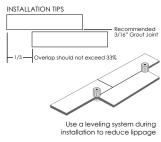


	Technical Specifications	Standard Requirements	Test Results
<u></u>	Water Absorption UNI EN ISO 10545-03	<0.10%	14%
	Breaking Strength UNI EN ISO 10545-04	Minimum: 600 N	>600 N
<u></u>	Modulus of Rupture UNI EN ISO 10545-04	Minimum: 12 N/mm²	12 N/mm²
	Shock Resistance UNI EN ISO 10545-05	Suggested Minimum: E > 0.55	N/A
(Resistance to Deep Abrasion UNI EN ISO 10545-06	Maximum: 175 mm³	N/A
<u>←</u>	Thermal Linear Expansion UNI EN ISO 10545-08	As Reported	6.3 - 10-6 /°C
渁	Thermal Shock Resistance UNI EN ISO 10545-09	Required	Resistant
<u>۵۵۵</u>	Moisture Expansion UNI EN ISO 10545-10	As Reported	0.3mm/m
**	Frost Resistance UNI EN ISO 10545-12	As Reported	Not Resistant
	Chemical Resistance UNI EN ISO 10545-13	Domestic Chemical Products: Acids and Alkalis: As Reported	GLA GHA
×	Stain Resistance UNI EN ISO 10545-14	Minimum: Class 3	5
PEI	PEI Rating (Scratch Resistance) ASTM C 1027	As Reported	N/A
COF	Static Coefficient of Friction (COF) ASTM C 1028	For Level Interior Spaces Expected to be Walked Upon When wet: ≥ 0.60	N/A
%	Dynamic Coefficient of Friction (DCOF) ANSI A137.1	For Level Interior Spaces Expected to be Walked Upon When wet: ≥ 0.42	N/A
	Shade Variation	As Reported	V1
<u></u>	Thickness	As Reported	12" x 36" Solid - 8.6mm 12" x 36" Relief - 10.8mm
	Number of Screens	As Reported	1 Screen

Grout joint required for rectified edge tile 1/2 broken joint not recommended





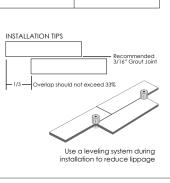








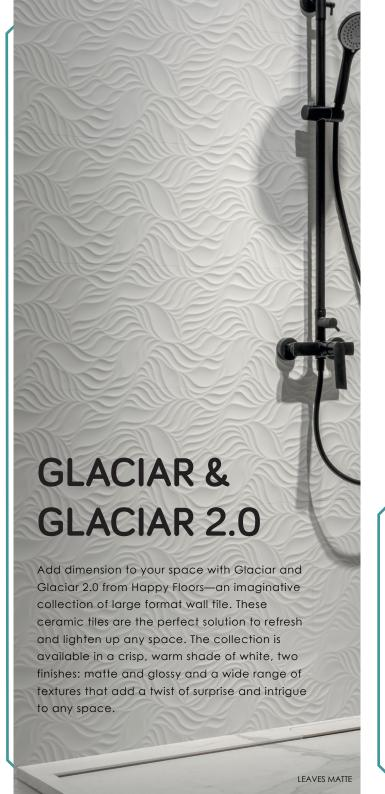




GLACIAR & GLACIAR 2.0

WHITE BODY RECTIFIED CERAMIC WALL TILE

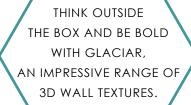






The flagship Glaciar collection is made of a solid texture is ideal for lovers of minimalistic, white walls. Nude is an undulating wave pattern whose curves add an element of softness to the tile's hard surface. Mojave is a texture filled with a surprising and angular cracked pattern. The original collection is rounded off by the wave texture which has a natural, organic direction to its tightly undulating pattern.

This already impressive line has expanded to include three new bold patterns: Eden (the increasingly popular hexagon shape), Leaves (an elegant design that depicts abstracted leaves swaying in the wind), and Twin (an on trend, right on time chevron pattern).









GLACIAR 2.0 GLOSSY



GLACIAR GLOSSY



GLACIAR MATTE



GLACIAR 2.0 MATTE

